

Read Me First

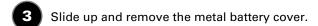
500–1400 VA UPS Internal Battery Connection Instructions

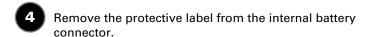
In compliance with a voluntary program accepted by the US Department of Transportation (DOT) to ensure safer air transportation, all uninterruptible power supplies (UPSs) are shipped with the batteries disconnected.

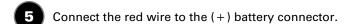
Use the following procedure to ensure proper battery operation before installing the UPS:





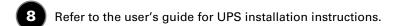






NOTE: A small amount of arcing may occur when connecting the batteries. This is normal and does not damage the unit or present any safety concern.

- 6 Reinstall the metal battery cover.
- Reinstall the UPS front panel.



If the UPS requires any type of transportation in the future, disconnect the UPS internal battery connector using the above steps in reverse order. If you need additional assistance, contact your service representative or the appropriate telephone number on the service label of the UPS.

