Operating handle solutions for Power Defense breakers



Eaton's new offering of Power Defense[™] rotary and flex shaft handle mechanisms are built for high performance in any application.

The newly designed (variable depth) rotary handles are fully rated for NEMA® 1/12/3R/4/4X and feature easy installation, functional safety features for door and padlock interlocks, and robust construction for reliable operation in harsh environments.

The flange-mount flex shaft handle option features the same tried and true, dependable design available in either the NEMA 1/12/3R or NEMA 4/4X option and has been re-tooled to be compatible with the Power Defense front cover.

Used in control panels for industrial machinery

- · Pumps and compressors
- · Conveyors and material handling equipment
- · Mixers and grinders

Rotary handle mechanisms—available options and features

Direct mount rotary

- · Black or emergency red
- · Three padlock lockoff slots
- Extra padlock on mechanism (option)
- Door interlock (option)
- NEMA 1/12 rated

Through-the-door variable depth rotary

- · Black or emergency red
- Three padlock lockoff slots
- Extra padlock on mechanism (option)
- Door interlock built in to handle
- NEMA 1/12/3R/4/4X rated
- NFPA®79 compliant handle option
- Shaft sold separately

Metal variable depth rotary

- Available for PD2, 3, 4 and 5
- Standard or emergency red
- · Three padlock lockoff slots
- Door interlock built in to handle
- NEMA 1/12/3R/4/4X rated

Flange mount flex shaft options

- Available with metal or high-performance handles
- Available as NEMA 1/3R/12 or NEMA 4/4X
- Lockoff slots available in on and off position
- Includes hardware for door interlock

Note: There is limited cross compatibility between Power Defense and Legacy breakers and handles. PD1 and EG-Frame accessories are cross compatible; PD5 and NG accessories are cross compatible; PD6 and RG accessories are cross compatible. PD2, 3, 4 breakers must use the Power Defense accessories.

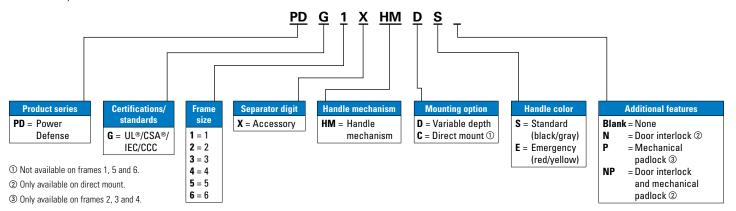




Variable depth and direct mount rotary handle mechanism

Variable depth rotary handle mechanism: Frames 1-6

Direct rotary handle mechanism: Frames 2-4





NFPA 79 compliant

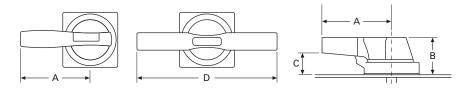
Frame	Catalog number
1 and 2	PDG12XHM79S
3 and 4	PDG34XHM79S

Note: Change "S" to "E" for emergency yellow/red option.

+

Variable depth rotary shafts

Frame	Shaft length in inches (mm)	Catalog number
1 and 2	12.00 (305) 20.00 (508)	PDG12XHMS307 PDG12XHMS507
3 and 4	9.00 (229) 17.00 (432)	PDG34XHMS245 PDG34XHMS445
5 and 6	12.00 (305)	PDG56XHMDS305

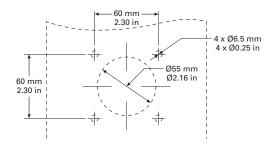


Power Defense handle dimensions in inches (mm)

Frame	A	В	С	D T (if applicable)
PD2	1.25 (32)	2.63 (67)	_	_
PD3 and 4	5.25 (133)	3.63 (92)	2.38 (60)	_
PD5	7.25 (184)	3.63 (92)	2.38 (60)	_
PD6	7.25 (184)	3.63 (92)	2.38 (60)	14.25 (362)

Power Defense mounting pattern

Drilling dimensions of enclosure door

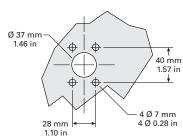


Legacy high-performance handle dimensions in inches (mm)

Frame	A	В	С	(if applicable)
S01	1.61 (41)	1.73 (44)	_	<u> </u>
S2	4.92 (125)	1.77 (45)	_	_
S3	8.26 (210)	2.40 (61)	_	_
S4	_	2.36 (60)	_	13.78 (350)

Legacy high-performance mounting pattern

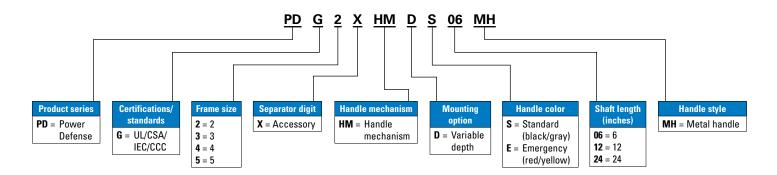
Door drilling





Metal variable depth rotary handle mechanism

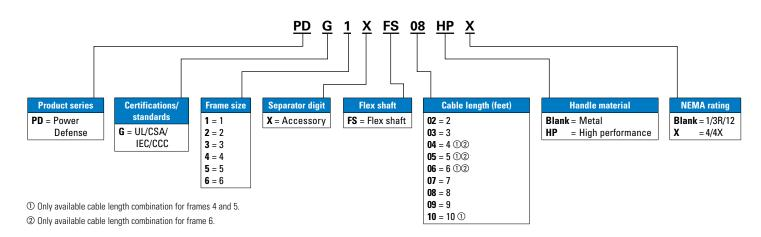
Metal variable depth rotary handle mechanism: Frames 2-5





Flex shaft handle mechanism

Flex shaft handle mechanism: Frames 1-6





Eaton's Power Defense handle mechanism installation videos

- Detailed step-by-step installation instructions
- Animated, easily recognizable parts to ensure correct installation



Eaton's Power Defense breaker product selectors

- · Web interface to assist in breaker detail selection
- · Adjusts for mobile access
- Downloadable 2D and 3D models in over 80 different formats
- · Downloadable technical data sheets

For more information, call 1-877-ETN-CARE (1-877-386-2273) or visit Eaton.com/powerdefense

Eaton 1000 Eaton Boulevard Cleveland, OH 44122 United States Eaton.com

© 2024 Eaton All Rights Reserved Printed in USA Publication No. PA012026EN / Z29830 December 2024

Eaton is a registered trademark.

All other trademarks are property of their respective owners.

Follow us on social media to get the latest product and support information.









